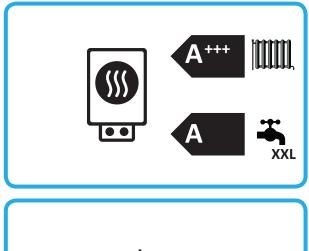


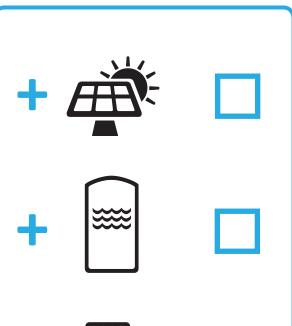


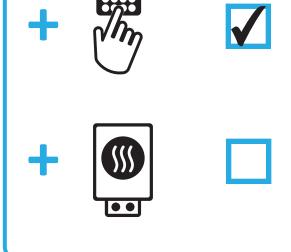
## ENERG Y UA ΕΝΕΡΓΙΙΑ · ενεργεια ΙΕ ΙΑ




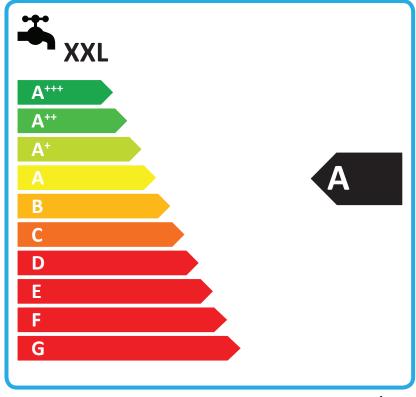
NIBE S1155-25 + VPB 500











2015

Supplier's name:	NIBE		
Model:	NIBE S115		
Temperature application	35 55		°C
Declared load profile for water	Y	XL	
heating	^		
Seasonal space heating energy	A+++	A+++	
efficiency class, average climate:	71111	71111	
Water heating energy efficiency	A		
class, average climate:	•		
Rated heat output, average climate:	25	25	kW
Annual energy consumption for	9913	13063	kWh
space heating, average climate	9913	13003	KVVII
Annual electricity consumption for	2264		kWh
water heating, average climate	2.2	204	KVVII
Seasonal space heating energy	200	150	%
efficiency, average climate:	200	150	70
Water heating energy efficiency,		05	%
average climate:	95		70
Sound power level LWA indoors	4	47	dB
Rated heat output, cold climate:	25	25	kW
Rated heat output, warm climate:	25	25	kW
Annual energy consumption for	11289	15024	kWh
space heating, cold climate	11209	13024	KVVII
Annual electricity consumption for	2264		kWh
water heating, cold climate			KVVII
Annual energy consumption for	6381	8545	kWh
space heating, warm climate	0301	0040	KVVII
Annual electricity consumption for	2'	264	kWh
water heating, warm climate	2264		KVVII
Seasonal space heating energy	210	156	%
efficiency, cold climate:		100	70
Water heating energy efficiency, cold			0/
climate:	95		%
Seasonal space heating energy	201	148	%
efficiency, warm climate:	201	140	70
Water heating energy efficiency,	Ç	%	
warm climate:		70	
Sound power level LWA outdoors	-	dB	

## Data for package fiche

Controller class	V		
Controler contribution to efficiency	4		%
Seasonal space heating energy efficiency of package, average climate:	204	154	%
Seasonal space heating energy efficiency class for package, average climate:	A+++	A+++	%
Seasonal space heating energy efficiency of package, cold climate:	214	160	%
Seasonal space heating energy efficiency of package, warm climate:	205	152	%

Model(s):	NIBE S1155-25 (+VPB 500)		
Type of heat source/sink:	Brine/water		
Low-temperature heat pump:	No		
Equipped with supplementary heater:	Yes		
Heat pump combination heater:	No		
Climate condition:	Average		
Temperature application:	Medium temperature (55 °C)		
	•		



Temperature application:		l	Medium te	emperature (55 °C)			
Applied standards: EN14825 - EN12102	-1						
Rated heat output	Prated	25,0	kW	Seasonal space heating energy efficiency	$\eta_{\rm s}$	150	%
Declared capacity for part load at outdoor tem	perature Tj			Declared coefficient of performance for part load at outdoor temperature Tj			
Tj = -7 °C	Pdh	21,7	kW	Tj = -7 °C	COPd	3,0	T
Tj = +2 °C	Pdh	13,7	kW	Tj = +2 °C	COPd	4,0	
Tj = +7 °C	Pdh	8,4	kW	Tj = +7 °C	COPd	4,6	
Tj = +12 °C	Pdh	7,4	kW	Tj = +12 °C	COPd	4,7	
Tj = biv	Pdh	23,9	kW	Tj = biv	COPd	2,8	
Tj = TOL	Pdh	23,9	kW	Tj = TOL	COPd	2,8	
Tj = -15 °C (if TOL < -20 °C)	Pdh		kW	Tj = -15 °C (if TOL < -20 °C)	COPd		
Bivalent temperature	T <sub>biv</sub>	-10	°C	Operation limit temperature	TOL	-10	°C
Cycling interval capacity for heating	Pcych		kW	Cycling interval efficiency	COPcyc		-
Degradation co-efficient	Cdh	1,00	-	Heating water operating limit	WTOL	65	°C
Power consumption in modes other than active Off mode	e mode P <sub>OFF</sub>	0,016	kW	Supplementary heater Rated heat output	Psup	0,0	kW
Thermostat-off mode	P <sub>TO</sub>	0	kW	·		-,-	.1
Standby mode	P <sub>SB</sub>	0,022	kW	Type of energy input		Electric	
Crankcase heater mode	P <sub>CK</sub>	0,008	kW				
Other items							
Capacity control	Variable			Rated air flow rate, outdoors			m³/h
				Rated water flow rate, indoor heat			2/1
Sound power level, indoors/outdoors	L <sub>WA</sub>	47/-	dB	exchanger			m³/h
A				Rated brine or water flow rate,			m³/h
Annual energy consumption	$Q_{HE}$	13063	kWh	outdoor heat exchanger		2,30	111-711
For heat pump combination heater:							
Declared load profile				Water heating energy efficiency	$\eta_{\text{wh}}$	95	%
Daily electricity consumption	Q <sub>elec</sub>	10,31	kWh	Daily fuel consumption	$Q_{fuel}$		kWh
Annual electricity consumption	AEC	2264	kWh	Annual fuel consumption	AFC		GJ
Approved by:							
Contact details	© NIBE Energy Systems - Box 14 - Hannabadsvägen 5 - 28521 Markaryd - Sweden						
		<u> </u>		•	•		